



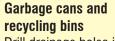
# Mosquito-Proof Your Yard Habitat Checklist



**Buckets Empty buckets** and turn them over.

# **Gutters**

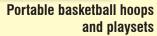
Keep gutters clean and properly pitched.



Drill drainage holes in the bottoms of garbage cans and recycling bins and keep them covered to prevent water from getting in.

## **Decks and Porches**

Make sure to check under decks and porches for containers that may hold water.



Make sure caps for basketball hoop fill holes are in place; replace if lost. Dry off playsets to prevent standing water.



Flexible downspout extensions

Pitch downspout extensions so water drains completely after it rains or replace with a nonflexible extension that is pitched to drain fully. Keep the inside free of debris.



Leaky hose spigots

Fix leak or call a professional plumber.



Kiddie pools

use.

Big plastic toys, wagons, etc. Empty or Keep toys turned over or inside change the when not in use. If water can get water every inside the toy or tire swing, drill 5-7 days. drainage holes in the bottom. Be sure to store indoors or turn over when not in



Tarps, plastic bags and sheets Keep tarps tight and refit them if

water collects.

**Bird Baths** Change water at least once

a week.



Wheelbarrows

water found.

Turn wheelbarrows

over or store them

upright. Check them

weekly and empty any

**Deflated toys** 

**Planters without** drainage holes

of your planter.

Drain off water, dry out, and store indoors when not in use.



Sand boxes

**Rain Barrels** 

Drill small drainage holes in the bottom of the sand box.

Cover tops of rain barrels with

tightly fitted screen. (Use nylon

window screen and secure

with a bungee cord or other

tight elastic.) Mosquitoes will

use the overflow hole to get


in and lay their eggs; either plug hole or contact your local mosquito control agency for



# Pet dishes and

planter saucers Dump the water out or rinse the dish or saucer

every 3-5 days.



### **Self-watering planters**

Tightly seal the watering hole after adding water. The most effective method for preventing mosquitoes is to not use these planters.

Empty all the water possible. Cover boats in storage with tight-fitting tarps or use boat shrink wrap.



**Decorative Ponds** Add a fountain, waterfall or other device to prevent standing water, or contact your local mosquito control agency on how to treat for mosquito larvae.\*

guidance.\*



Behind the shed and under shrubs

Look under bushes and in overlooked spots in the yard and remove debris that can hold water.



## **Pools and pool covers**

Keep pool covers tight. If you know of an abandoned home in your neighborhood with a neglected pool, contact your local mosquito control agency.\*



Rinse out the foot depressions with a hose every week. Jet skis can be tightly tarped or stored indoors.

\*For contact information on your local mosquito control agency, visit <a href="http://www.nj.gov/dep/enforcement/pcp/">http://www.nj.gov/dep/enforcement/pcp/</a> bpo-mfagencies.htm.

The Monmouth County Mosquito Control Division is acknowledged for information contained in this brochure.